

Iranian Cardiovascular Course in association with





Nov 29 - Dec I 2017 Tehran, Iran

Preliminary Program

cardiovascular-course.ir

Scientific and Organizing Board of the Iranian Cardiovascular Course

Welcome to the Iranian Cardiovascular Course

Dearest colleague,

Enclosed you will find the preliminary program of the Iranian cardiovascular course (ICC), which will be presented on Wednesday, Thursday and Friday November 29-December I in Tehran, Iran. This ICC is organized in association with the European Vascular Course (EVC), which has been founded more than 20 years ago.

The ICC-EVC meeting integrates all cardiovascular specialties including cardiology, cardiac surgery, vascular surgery and interventional radiology. The character of the meeting is a typical postgraduate course, offering training and education for young and established cardiovascular specialists, nurses and affiliated healthcare providers.

The program consists of invited lectures by experts from Iran and abroad as well as workshops and master classes. The medical companies are strongly involved and integrated in the training activities. Furthermore, challenging clinical cases are discussed in small groups where all delegates can share their views and expertise together with the key opinion leaders.

The Iranian Cardiovascular Course will offer:

- 120 invited lectures on cardiac, arterial, venous and access subjects
- · Edited video's on surgical and endovascular procedures
- Interactive case discussion on cardiac, arterial, venous and access subjects moderated by experts
- Three dimensional surgical movies
- Multiple workshops and master classes, in close cooperation with medical companies

Scientific and Organizing Board of the Iranian Cardiovascular Course

The Iranian Cardiovascular Course is organized by leading Iranian medical doctors, representing the different specialties:



Prof F Noohi, Iranian Heart Association, Iran



Dr M Peighambari, Society for interventional cardiology, Iran



Dr S Abdi, Society for interventional cardiology, Iran



Dr A Ghavidel, Society for cardiac surgery, Iran



Prof M Kalantar Motamedi, Society for vascular surgery, Iran



Prof M Zafarghandi, Society for vascular surgery, Iran



Prof Fazel, President, Iranian Association of Surgeons, former minister of health, Iran



Prof M Modaghegh, Society for vascular surgery, Iran



Prof M Shabestari, Society for interventional cardiology, Iran



Dr M Moini, Society for vascular surgery, Iran



Dr H Jalaie, Vascular surgery Aachen, Germany



Prof M Jacobs, European Vascular Course, the Netherlands

Welcome to the Iranian Cardiovascular Course

Wednesday, November 29

General session for all delegates - Main auditorium

	Carotid
	Moderators: F Noohi, GJ de Borst, MA Yousefnia, MR Kalantar Motamedi
08h30	Asymptomatic carotid artery stenosis: state of the art management
	J de Bruin, UK
08h50	Symptomatic carotid artery stenosis: the current role of surgery
	JW Daemen, the Netherlands
09h10	Symptomatic carotid artery stenosis: the current role of stenting
	F Shabestari, Iran
09h30	Asymptomatic carotid artery pathology and coronary artery disease
	F Shakerian, Iran
09h50	Evidence overview for shunting, patching, type of endarterectomy
	and anesthesia
	GJ de Borst, the Netherlands
10h10	Benefit of cerebral protection devices during carotid artery stenting
	J Vos, the Netherlands
10h30	BREAK

Wednesday, November 29

General session for all delegates - Main auditorium

	Peripheral arteries	5	
	Moderators: N Chakfe, I Fa	azel, E Nematipour, H Bassiri	
I 4h00	Management of femora	l artery stenosis and occlu	usion
	N Chakfe, France		
I 4h20	State of the art treatme	ent of common femoral ar	tery disease
	H Hemati, Iran		
I 4h40	Current management c	of inguinal false aneurysms	
	K Houlind, Denmark		
l 5h00	Facts that every vascula	ar specialist needs to knov	v about the diabetic foot
	Y Goueffic, France		
I 5h20	Decision making in cru	ral and pedal artery diseas	se: stent versus balloon
	H Farsavian, Iran		
I 5h40	Update on thrombolysi	is and anticoagulation ther	apy in critical ischemia
151140	. ,	is and anticougaiation their	
151140	P Sadeghipour, Iran		····
16h00	P Sadeghipour, Iran BREAK		
16h00	P Sadeghipour, Iran BREAK	n TAVI and bicuspid	
16h00 16h30	P Sadeghipour, Iran BREAK Case discussions o K Abbasi, AM Hajizainali, M	n TAVI and bicuspid and bicuspid and bicus	aortic valve (Room 5
16h00 16h30	P Sadeghipour, Iran BREAK Case discussions o K Abbasi, AM Hajizainali, M	n TAVI and bicuspid	aortic valve (Room 5
16h00	P Sadeghipour, Iran BREAK Case discussions o K Abbasi, AM Hajizainali, M	n TAVI and bicuspid and bicuspid and bicus	aortic valve (Room 5
16h00 16h30	P Sadeghipour, Iran BREAK Case discussions of K Abbasi, AM Hajizainali, M Case discussions of Carotid GJ de Borst, JVos	n TAVI and bicuspid I Saheb, E Natour n carotid and aorta (Aorta J Kalder, B Me	aortic valve (Room 5 Room 6)
16h00 16h30	P Sadeghipour, Iran BREAK Case discussions on K Abbasi, AM Hajizainali, M Case discussions on Carotid	n TAVI and bicuspid I Saheb, E Natour n carotid and aorta (Aorta J Kalder, B Me	aortic valve (Room 5 Room 6)
16h00 16h30	P Sadeghipour, Iran BREAK Case discussions of K Abbasi, AM Hajizainali, M Case discussions of Carotid GJ de Borst, JVos A Ghorbani, F Amiri	n TAVI and bicuspid I Saheb, E Natour n carotid and aorta (Aorta J Kalder, B Me	aortic valve (Room 5 Room 6) ees li, P Sadeghipour
16h00 16h30 16h30	P Sadeghipour, Iran BREAK Case discussions of K Abbasi, AM Hajizainali, M Case discussions of Carotid GJ de Borst, JVos A Ghorbani, F Amiri	n TAVI and bicuspid 1 Saheb, E Natour n carotid and aorta (Aorta J Kalder, B Me AM Hajizaina	aortic valve (Room 5 Room 6) ees li, P Sadeghipour
16h00 16h30 16h30	P Sadeghipour, Iran BREAK Case discussions o K Abbasi, AM Hajizainali, M Case discussions o Carotid GJ de Borst, JVos A Ghorbani, F Amiri Case discussions o	n TAVI and bicuspid and and aorta (Aorta J Kalder, B Me AM Hajizaina n DVT, PTS and varie	aortic valve (Room 5 Room 6) Ii, P Sadeghipour cosis (Room 4)
16h00 16h30 16h30	P Sadeghipour, Iran BREAK Case discussions of K Abbasi, AM Hajizainali, M Case discussions of Carotid GJ de Borst, JVos A Ghorbani, F Amiri Case discussions of DVT	n TAVI and bicuspid 1 Saheb, E Natour n carotid and aorta (Aorta J Kalder, B Me AM Hajizaina n DVT, PTS and vario PTS	aortic valve (Room 5 Room 6) ees li, P Sadeghipour cosis (Room 4) Varicosis
16h00 16h30 16h30	P Sadeghipour, Iran BREAK Case discussions of K Abbasi, AM Hajizainali, M Case discussions of Carotid GJ de Borst, JVos A Ghorbani, F Amiri Case discussions of DVT M Razavi, T Heller A Firoozi, H Jalaie	n TAVI and bicuspid 1 Saheb, E Natour n carotid and aorta (Aorta J Kalder, B Me AM Hajizaina n DVT, PTS and vario PTS	aortic valve (Room 5 Room 6) Ii, P Sadeghipour cosis (Room 4) Varicosis L Rasmussen, K Bozkurt, S Akhlaghpoor
16h00 16h30 16h30 16h30	P Sadeghipour, Iran BREAK Case discussions of K Abbasi, AM Hajizainali, M Case discussions of Carotid GJ de Borst, JVos A Ghorbani, F Amiri Case discussions of DVT M Razavi, T Heller A Firoozi, H Jalaie	n TAVI and bicuspid a 1 Saheb, E Natour n carotid and aorta (Aorta J Kalder, B Me AM Hajizaina n DVT, PTS and vario PTS C Wittens, M Moini	aortic valve (Room 5 Room 6) Ii, P Sadeghipour cosis (Room 4) Varicosis L Rasmussen, K Bozkurt, S Akhlaghpoor
16h00 16h30 16h30 16h30	P Sadeghipour, Iran BREAK Case discussions o K Abbasi, AM Hajizainali, M Case discussions o Carotid GJ de Borst, JVos A Ghorbani, F Amiri Case discussions o DVT M Razavi, T Heller A Firoozi, H Jalaie Case discussions o	n TAVI and bicuspid and a arta (Aorta J Kalder, B Me AM Hajizaina n DVT, PTS and vario PTS C Wittens, M Moini n AVF and catheters catheter	aortic valve (Room 5 Room 6) Ii, P Sadeghipour cosis (Room 4) Varicosis L Rasmussen, K Bozkurt, S Akhlaghpoor

General session for all delegates - Main auditorium

	Aorta
	Moderators: M Jacobs, MR Zafarghandi, M Ghasemi, M NamaziD
08h30	Infrarenal AAA: state of the art management
	MR Zafarghandi, Iran
08h50	Choosing the correct treatment for acute type B aortic dissection
	J Schmidli, Switzerland
09h10	Common iliac and hypogastric aneurysms: open and endovascular techniques
	J Kalder, Germany
09h30	Aortic arch aneurysms: open and endovascular management
	E Natour, the Netherlands
09h50	Endovascular treatment of thoraco abdominal aortic aneurysms
	GW Schurink, the Netherlands
10h10	Open treatment of thoraco abdominal aortic aneurysms
	M Jacobs, the Netherlands
10h30	BREAK

Thursday, November 30

General session for all delegates - Main auditorium

	Venous		
	Moderators: C Wittens, H	Jalaie, R Ahrabi	
I4h00	Results of Attract Trial		
	M Razavi, USA		
I 4h20	Residual Thrombus De	tection with IVUS	
	I Toonder, the Netherlands	5	
l 4h40	Is IVUS always necessa	ry?	
	M Aghdasi, Iran		
l 5h00	Endophlebectomy of C	FV	
	H Jalaie, Germany		
l 5h20	Long-term follow up in	•	
	C Wittens, The Netherland	ds	
l 5h40	Discussion		
	BREAK		
16h30	Case discussions on right heart valves		
	(surgical vs percutaneous approaches (Room 5)		
	A van 't Hof, A Ghavidel, H	01	
16h30	Case discussions o	n peripheral arte	eries and aorta (Room 6)
	Peripheral	Aor	
	K Houlind,Y Goueffic		/ Schurink, J Schmidli
	J Norouzi, M Davoodi		anati, A Firoozi
16h30	Case discussions on deep venous thrombosis,		
	PTS and varicosis		
	DVT	PTS	Varicosis
	M Razavi, A K Motamedi		
141-20	H Jalaie	M Moini	S Akhlaghpoor
16h30			catheters (Room 7)
	AVF/AVG		heter
	M Widmer, J Khoshnevis		ourchez, M Mozaffar
101-20	MK Kalantar Motamedi	-	abak
18h30	END OF SESSION	>	

Cardiac session - Room 5, first floor

	Aortic valve
	Moderators: E Natour, H Kalantar Motamedi, S Abdi, I Firoozi
I I h00	Assessment and treatment of the aortic valve: update on guidelines
	A van 't Hof, the Netherlands
11h20	The "Heart-Team": the cornerstone of cardiovascular treatment modalities
	I Vainer, the Netherlands
h40	TAVI experience in Iran
	l Nazeri, Iran
I 2h00	Transapical approach experience in Iran
	MH Mandegar, Iran
I 2h20	Sutureless AVR vs TAVI
	A Ghavidel, Iran
I 2h40	Aortic root and reconstruction of the aortic valve: techniques and results
	E Natour, the Netherlands
I 3h00	LUNCH

(13h30 3D surgical movies in main auditorium)

Thursday, November 30

Cardiac session - Room 5, first floor

	Trans catheter interventions
	Moderators: A van 't Hof, AF Zand Pars, M Peighambari
11h00	Percutaneous trans catheter mitral valve intervention
	AM Hajizainali, Iran
11h20	Transapical paravalvular closure with amplatzer device
	J Kojori, Iran
11h40	CT-imaging in minimally invasive surgical and trans catheter techniques
	C Mihl, the Netherlands
I 2h00	Tehran heart center experience in TAVI
	K Abbasi, Iran
I 2h20	Rajaie heart center experience in TAVI
	A Firoozi, Iran
I2h40	Trans catheter aortic valve interventions: different access and techniques
	A van 't Hof, the Netherlands
13h00	LUNCH

(13h30 3D surgical movies in main auditorium)

Cardiac session - Room 5, first floor

	Mitral I
	Moderators: P Sardari, M Marzban, M Hashemian, F Roshanali
08h30	Assessment and treatment of mitral valve diseases; update on guidelines
	M Ostovan, Iran
08h50	Role of echocardiography in mitral valve repair
	A Moaref, Iran
09h10	Role of CT and CMR in mitral valve intervention
	HR Pouraliakbar, Iran
09h30	Repair techniques for mitral valve pathologies
	M Misfeld, Germany
09h50	Endoscopic mitral valve repair with 3D vision
	P Sardari , the Netherlands
10h10	Transcatheter mitral valve repair
	I. Vainer, the Netherlands
10h30	BREAK

Friday, December I

Cardiac session - Room 5, first floor

	Mitral II
	Moderators: I Nazeri, D Javidi, A Firoozi, J Vainar
h00	Step by step, trans septal mitral valve in valve
	A Abdi, Iran
11h20	Different ring selection in mitral repair
	S Hosseini, Iran
h40	Advanced imaging in mitral valve repair
	N Hatam, Germany
l 2h00	Transcatheter closure of mitral prosthetic valve paravalvular leakage
	A Zahedmehr, Iran
I 2h20	Transapical beating-heart mitral valve repair
	P Sardari, the Netherlands
l 2h40	Minimally invasive mitral valve repair, Iranian experience with 250 cases
	A Amirghofran, Iran
13h00	ADJOURN

Wednesday, November 29

Arterial session - Room 6, first floor

	Aorta
	Moderators: M Jacobs, I Ghoddousi, S Ghaffari, AN Abdi
h00	Open and endovascular solutions for the complex aortic neck
	B Mees, the Netherlands
l I h20	Challenging access in (T)EVAR: tips and tricks
	AM Hajizainali, Iran
h40	Endoleaks after EVAR and TEVAR: indications for treatment and techniques
	J Kalder, Germany
l 2h00	Follow-up protocols after EVAR and TEVAR
	O Shafe, Iran
l 2h20	Diagnosis and treatment strategies in primary aortic and aortic graft
	infections
	GW Schurink, the Netherlands
l 2h40	Chronic type B aortic dissection: indications for treatment and strategies
	J Schmidli, Switzerland
l 3h00	LUNCH

(13h30 3D surgical movies in main auditorium)

Thursday, November 30

Arterial session - Room 6, first floor

	Peripheral arteries
	Moderators:Y Goueffic, A Ghofraniha, R Kiani, I Nazari
h00	Update on current debulking techniques in the superficial femoral artery
	N Chakfe, France
I I h20	Superficial femoral artery stenosis, balloon angioplasty vs stenting
	M Davoodi, Iran
I I h40	Vein arterialization for chronic limb revascularization
	K Houlind, Denmark
I 2h00	Chronic aortoiliac occlusion, endovascular technique and outcome
	M Noparast, Iran
I 2h20	Management of ambulatory (day care) endovascular procedures
	Y Goueffic, France
I 2h40	State of the art treatment of iliac artery disease
	N Malekpour, Iran
l 3h00	LUNCH

Iranian Cardiovascular Course 2017 - Arterial

Arterial session - Room 6, first floor

	Carotid
	Moderators: GJ de Borst, JW Daemen, D Kazemisaleh, AR Khosravi
08h30	Evidence based approach to carotid stenosis
	M Gheini, Iran
08h50	Carotid artery angioplasty, new techniques and devices
	A Ghorbani, Iran
09h10	Radial artery access for carotid artery stenting
	O Shafe, Iran
09h30	Is a history of radiation therapy a contraindication for carotid surgery?
	J Vos, the Netherlands
09h50	Evidence for periprocedural pharmaceutical strategies
	GJ de Borst, the Netherlands
10h10	Safety of carotid revascularization within 48 hours of symptomatic
	presentation
	J de Bruin, UK
10h30	BREAK

Friday, December I

Arterial session - Room 6, first floor

	Peripheral arteries
	Moderators: K Houlind, D Akhlaghmoayed, M Maadani
h00	Management of critical limb ischemia in diabetic patients
	Y Goueffic, France
h20	Endovascular management of dissecting aneurysms of vertebral artery
	F Amiri, Iran
h40	Management of in-stent restenosis in the superficial femoral artery
	Y Goueffic, France
I 2h00	The role of endovascular therapy in arterial TOS
	H Ravari, Iran
I 2h20	Chronic visceral ischemia: when to intervene with celiac/SMA stenosis
	N Peppelenbosch, the Netherlands
I 2h40	Current concept in renal artery stenting
	B Boroumand, Iran
I 3h00	ADJOURN

14

Iranian Cardiovascular Course 2017 - Arterial

Venous session - Room 4, first floor

	Deep Venous Thrombosis
	Moderators: M Razavi, J Salimi, S Alipour Parsa, B Sharif Kashani
h00	DVT outcome, a three-year follow up
	H Hemmati, Iran
I I h20	Treatment of upper extremity deep vein thrombosis due to venous thoracic
	outlet syndrome
	T Heller, Germany
I I h40	DVT in pregnancy
	M Ladan, Iran
l 2h00	Does DVT interventions work? Lessons from ATTRACT trial
	M Razavi, USA
l 2h20	New pharmacologic treatments of DVT
	P Sadeghipour, Iran
l 2h40	Discussion
10h30	LUNCH

(13h30 3D surgical movies in main auditorium)

Thursday, November 30

Venous session - Room 4, first floor

	Post Thrombotic Syndrome I
	Moderators:T Heller, H Jalaie, M Moini
h00	Hemodynamic changes in PTS
	C Wittens, the Netherlands
11h20	3D printing for may turner syndrome
	S Nekooi, Iran
h40	Stenting for PTS, Iranian experience
	MR Toubaei, Iran
l 2h00	Duplex ultrasound after venous stenting
	H Jalaie, Germany
l 2h20	IVC occlusion, our experience and review of the literature
	A Rakhshankhah, Iran
I 2h20	Discussion
I 3h00	LUNCH

(13h30 3D surgical movies in main auditorium)

Iranian Cardiovascular Course 2017 - Venous

Venous session - Room 4, first floor

	Varicosis
	Moderators: L Rasmussen, M Aghdasi
08h30	When should I do NTNT ablation of the truncal veins?
	I Toonder, the Netherlands
08h50	ls it necessary to treat tributaries after truncal ablation?
	M Ladan, Iran
09h10	Evidence for compression to improve venous symptoms and quality of life
	L Rasmussen, Denmark
09h30	Small saphenous vein varicosis, how to treat
	J Salimi, Iran
09h50	Non tumescent endovenous treatment of varicose veins
	K Bozkurt, Turkey
10h10	Discussion
10h30	BREAK

Friday, December I

Venous session - Room 4, first floor

	Post Thrombotic Syndrome II
	Moderators: C Wittens, M Moini
h00	Measuring flow within the venous system, how should we do it
	I Toonder, the Netherlands
11h20	MR venography to evaluate venous inflow in lower limb venous disease
	H Pouraliakbar, Iran
11h40	Venous stent trials: an update
	M Razavi, USA
I 2h00	Long-term venous stent patency: inflow importance
	J Moosavi, Iran
I 2h20	Outcome after venous stenting, quality of life is more important than patency
	C Wittens, the Netherlands
I 2h40	A surgical solution for unsuccessful restenting
	MR Toubaei, Iran
13h00	ADJOURN

Iranian Cardiovascular Course 2017 - Venous

Vascular access session - Room 7, first floor

	Arteriovenous fistulae
	Moderators: J Tordoir, S Najafizadeh, A Ahmadieh
h00	Forearm fistulae and cannulation
	T Wilmink, UK
11h20	Enhancement of AVF maturation, Iranian experience
	M Davoodi, Iran
11h40	Pharmacologic enhancement of AVF maturation
	J Pajek, Slovenie
I 2h00	AVF patency: Iranian experience and review of the literature
	G Kazemzadeh, Iran
I 2h20	Venous hypertension as a complication of arteriovenous fistulae
	H Modaghegh, Iran
I 2h40	DCB in dialysis access fistula
	J Moosavi, Iran
I 3h00	LUNCH

(13h30 3D surgical movies in main auditorium)

Thursday, November 30

Vascular access session - Room 7, first floor

	Catheter
	Moderators: M Weijmer, R Mirsharifi, B Molavi
h00	Catheter design and outcome
	T Pourchez, France
11h20	The best location for catheter tip
	M Vahedian, Iran
I I h40	Lock solutions for catheter function
	M Weijmer, the Netherlands
I 2h00	Ultrasound-guided catheter insertion
	M Khavaninzadeh, Iran
I 2h20	Difficult access
	S Najafizadeh, Iran
I 2h40	Access related handischemia
	J Tordoir, the Netherlands
l 3h00	LUNCH

(13h30 3D surgical movies in main auditorium)

Vascular access session - Room 7, first floor

	AVG and access complications		Peritoneal dialysis a
	Moderators: M Widmer, A Rabbani, H Ravari		Moderators: N Peppelenbos
08h30	Diagnosis of access malfunction	l I h00	Open versus laparoscopi
	A Atapour, Iran		N Peppelenbosch, the Nethe
08h50	Approach to graft thrombosis, Iranian model	l lh20	BVT vs AVG
	S Najafizadeh, Iran		P Tayebi, Iran
09h10	Central vein stenosis	l I h40	Thorax AVG
	A Ahmadieh, Iran		M Lazarides, Greece
09h30	Biologic grafts	l 2h00	Brachial jugular jump gra
	M Widmer, Switzerland		A Kalantar Motamedi, Iran
09h50	Delayed complications of AVG	I 2h20	Lower extremity vascula
	AK Beigi, Iran		J Tordoir, the Netherlands
09h50	Early cannulation grafts	l 2h40	PD or hemodialysis using
	S Baktiroglu, Turkey		l Najafi, Iran
10h30	BREAK	I 3h00	ADJOURN

Friday, December I

Vascular access session - Room 7, first floor

	Peritoneal dialysis and exotic access
	Moderators: N Peppelenbosch, MH Modaghegh, MR Ganji
h00	Open versus laparoscopic PD insertion
	N Peppelenbosch, the Netherlands
11h20	BVT vs AVG
	P Tayebi, Iran
h40	Thorax AVG
	M Lazarides, Greece
l 2h00	Brachial jugular jump graft
	A Kalantar Motamedi, Iran
l 2h20	Lower extremity vascular access
	J Tordoir, the Netherlands
l 2h40	PD or hemodialysis using exotic access, which one is better?
	l Najafi, Iran
l 3h00	ADJOURN

Iranian Cardiovascular Course 2017 - Vascular Access

During the scientific meeting of the Iranian Cardiovascular Course we organize multiple workshops in close cooperation with our partners from the medical industry.



Vascular International Master Class

The Vascular International Master class provides individual training in open surgical procedures, using real-life surgical models. All delegates can subscribe to learn techniques on carotid endarterectomy, aortic aneurysm repair and peripheral bypass surgery. You will be trained on an individual base by renowned vascular specialists.

Endovascular workshops

Together with our colleagues from the medical industry we organize workshops on endovascular treatment of thoracic and abdominal aneurysms as well as peripheral vascular pathology, using the most sophisticated simulation work stations.

Minimal invasive mitral valve repair

Information available as soon as possible.

Workshops on aneurysm measurements and seizing

Using computer models, several workshops on measuring of thoracic and abdominal aortic aneurysms will take place, including the newest ways of seizing of endografts for both standard and more complex cases.

General Information

Venue

Razi International Conference Center Address: Razi Conferece Center, Intersection of Chamran High way and Sheikh Fazlolah High way, Hemmat High way Tehran; Iran Tel: 0098-21-86702700 Fax: 0098-21-88622648

Online registration:

www.cardiovascular-course.ir

ICC-EVC 2017 registration fee:

Physician	100€
(before September 15:50€)	
Trainee, fellow	50€
(before September 15:25€)	
Nurse	50€
(before September 15:25€)	
Industry professional	50€
(before September 15:25€)	

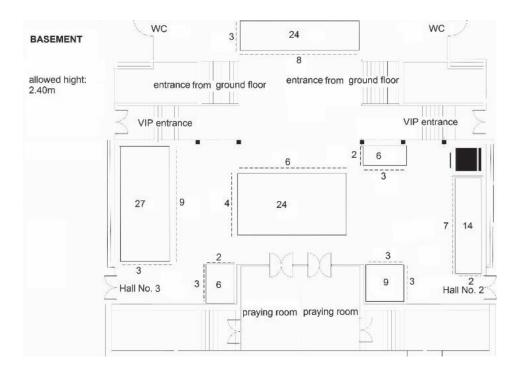
Congress Secretariat:

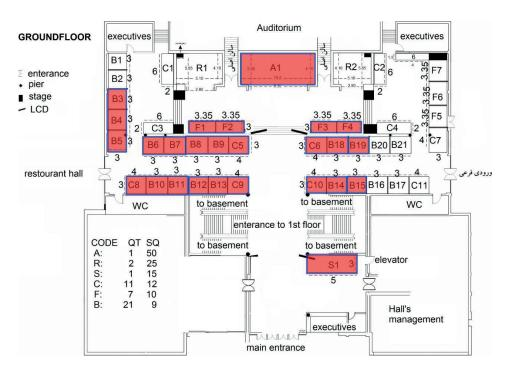
ICC-EVC Congress Organizer in Tehran, Iran Unit 10, No. 9 Kabkanian St. Keshavarz Blvd. Valiasr Sq. PO Box 14157-13161 Tehran, Iran

EVC Congress Organizer in Maastricht, the Netherlands Pauwels Congress Organizers Tel: +31 43 321 8189 Fax: +31 43 321 4370 E mail: info@pauwelspco.nl Info: www.pauwelspco.nl

EVC Directorship

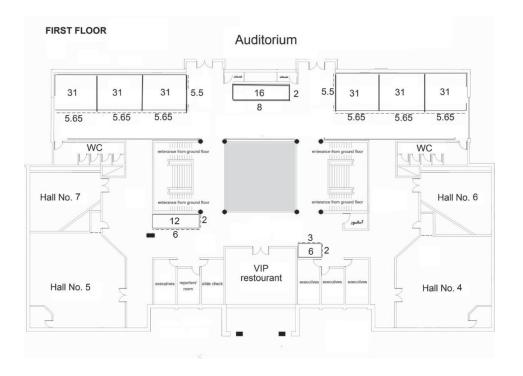
Prof. Michael Jacobs Cardiovascular Center Maastricht P.O.Box 5800 6202 AZ Maastricht The Netherlands Tel: +31 43 387 2279 E mail: m.jacobs@mumc.nl General Information






Floorplan

Notes





Notes



22nd European Vascular Course











www.vascular-course.com

Iranian Cardiovascular Course in association with



Congress Secretariat Tehran

ICC-EVC Congress Organizer Unit 10, No. 9 Kabkanian St. Keshavarz Blvd. / Valiasr Sq. PO Box 14157-13161 Tehran, Iran

Tel. / Fax: +98 21 88952830 Email: info@cardiovascular-course.ir

Directorship

Prof. Michael Jacobs Cardiovascular Center Maastricht P.O. Box 5800 6202 AZ Maastricht The Netherlands

Tel: +31 43 387 2279 Email: m.jacobs@mumc.nl